

ioi ilealtiicare professioi



Caring for delicate infant skin

A newborn's skin is vulnerable and delicate, with the infant skin barrier continuing to develop and strengthen during the first year of life. Protection is a key function of the mature skin barrier, acting as a defense against allergens, infections and irritants.

Structural differences between baby and adult skin

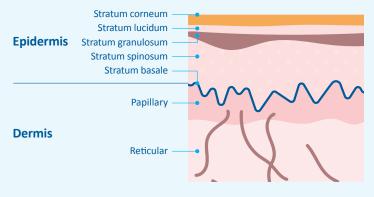
The skin of infants and young babies is unique compared with that of older children and adults. The epidermis in babies is 20% thinner and the stratum corneum is 30% thinner,² which increases susceptibility to permeability and dryness.³

Increased trans-epidermal water loss (TEWL)

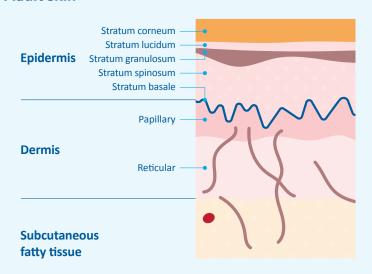
Baby skin is also less firmly attached than mature skin and has a higher propensity for increased TEWL and reduced stratum corneum hydration, reflecting a less effective skin barrier function.^{3,4,5} Also, because the ratio between baby body surface to baby body weight is higher, topical agents are more readily absorbed and can therefore have a more pronounced effect on baby skin.³

Comparison of baby skin to adult skin, showing thinner epidermis and stratum corneum

Newborn skin



Adult skin




Transepidermal water loss (TEWL) is a normal process of the skin.

Babies thinner skin, increased TEWL and higher body surface to body weight ratio combine to make baby and infant skin a less effective barrier. As a result it is far more delicate and vulnerable, requiring special care and protection.

Understanding products for baby skin

It is recommended that any topical agents used for bathing and cleansing newborns and infants, should not adversely alter or affect the protective skin barrier³

When considering products for use on neonate or infant skin, the aim should be to use those that help preserve the skin barrier function of the stratum corneum.³ Ideally, they should be pH neutral (pH





5.5-7), fragrance free, alcohol free, contain only a mild preservative⁶ and have as few ingredients as possible.

There is no single irritant that causes diaper rash, although prolonged contact of the skin with urine and feces in the diaper is considered the most common factor.⁷ It is therefore crucial that diapers are changed regularly and the area is thoroughly cleaned.

Helping parents select the correct types of products and ingredients for use on their baby's skin is important to help minimize skin conditions such as diaper rash and eczema, and preserve the skin barrier function.

WaterWipes - the world's purest baby wipes

The WaterWipes story

WaterWipes, the world's purest baby wipes, were developed by Edward McCloskey. As a new father, Edward was searching for a safer alternative to standard baby wipes for his baby daughter, who suffered from sensitive skin and diaper rash. He wanted to create a product that was as mild and pure as using cotton wool and water, but as convenient as a wipe and safe for the most delicate skin. Following many years of extensive scientific research and testing, WaterWipes were launched in Europe in 2008 by Edward's company, Irish Breeze, a well-established skin care company.



We know that newborn and infant skin is different to that of older children and adults. It's constantly evolving and can take up to a year to fully mature and function in the same way as adult skin. Encouraging parents-to-be and new parents to choose a baby wipe with minimal ingredients will help preserve the skin barrier function and minimize skin conditions such as eczema.

Robert Guaran, Neonatology Advisor, NSW Perinatal Services.





WaterWipes are a non-medicated wipe option made with 99.9% high purity water and a drop of fruit extract. Other baby wipes on the market contain an average of 17 ingredients.*

*Calculation based on the average number of ingredients included within mainstream baby wipe products available globally.

What makes WaterWipes different?

- WaterWipes have been found by the Skin Health Alliance to be purer than using cotton wool and water, therefore helping maintain the important skin barrier function of the stratum corneum, while offering the convenience of a wipe
- WaterWipes provide safe cleansing for the most delicate newborn skin and can be used on babies from birth
- WaterWipes are so gentle they can also be used on premature babies
- WaterWipes are dermatologically tested and fragrance free to help reduce the risk of drying out delicate baby skin and the potential development of contact or allergic dermatitis⁸
- WaterWipes are made using just two ingredients, 99.9% purified water and a drop of grapefruit seed extract (GSE), making them the purest baby wipes in the world. GSE contains naturally occurring polyphenols that act as antimicrobials and antioxidants to protect the skin from bacteria, 9,10 as well as acting as a gentle skin cleanser and conditioner

WaterWipes are purer than cotton wool and water

Based on a review of scientific literature by its independent team of experts, the Skin Health Alliance has validated that WaterWipes baby wipes are purer than using cotton wool and water.



Cotton wool and water*

Water

Impurities and other minerals

Cotton wool

Detergents and impurities

*cooled boiled water

Pure wipes



WaterWipes°

7-step purification process

Removes impurities, softens and purifies the water

Fruit extract

Helps maintain skin integrity

Validated by

AVERAGE NUMBER OF INGREDIENTS



The WaterWipes technology

The water used within WaterWipes is what makes the product unique. WaterWipes are manufactured under clean room conditions using a unique purifying technology. The water passes through a seven-step purification process that uses a series of filters to remove **impurities**, **soften** and **purify** the water. This purifying process makes the water significantly **purer than cooled boiled water** and produces a unique product that effectively cleanses the skin, without the need for several additional cleansing ingredients.



Our water technology

7-step purification

A deeper & more effective clean



16 Standard wipes

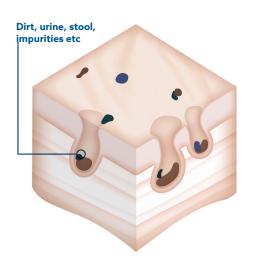
Minimal ingredients

Parents are increasingly looking for products with minimal ingredients. Even in wipes considered 'pure' or 'natural', the average number of ingredients start at seven. WaterWipes contain just two, 99.9% purified water and a drop of GSE.

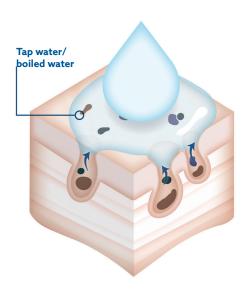


WaterWipes lower surface tension for a deeper clean

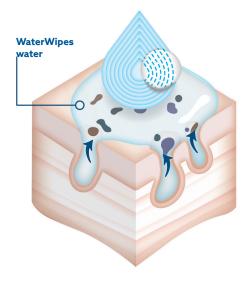
WaterWipes unique water purifying technology lowers surface tension, resulting in increased wettability and access to more dirt and impurities, therefore providing a deeper and more effective clean and with just two ingredients.



Typical skin surface of an infant contains dirt, urine, stool and impurities



The surface tension of tap water/ boiled water is too high to reach the dirt in deeper pores and cervices



Our unique 7-stage purifying technology lowers the surface tension of the water, resulting in an increased wetting and a deeper clean

Global accreditations

WaterWipes is the only baby wipe to have secured numerous accreditations and endorsements from global skin and allergy associations















We use WaterWipes both as a diaper wipe and to provide a bed bath for those babies who are not yet ready to have a tub or swaddle bath.

WaterWipes is so much gentler than our washcloths and plain water and is so much better for the skin in our patient population.


Susan B, NICU Nurse, USA



Recommended by healthcare professionals

- WaterWipes are highly recommended by nurses and other healthcare professionals and have become the preferred wipe for 220 Neonatal Intensive Care Units throughout the US¹¹
- WaterWipes are the wipe of choice in over 23 Children's Hospitals in the US¹¹







They are the best. Any NAS or babies with GI issues automatically go onto WaterWipes. We wouldn't use anything else.

Elizabeth M, NICU Nurse USA





Advent Health for Children implemented WaterWipes in our NICU 2 years ago and are very pleased with the ease of use for bathing unstable infants and how gentle they are on very premature skin.

Kathryn M, Clinical Nurse Specialist, USA



References

- 1. Nikolovski, J., Stamatas, G., Kollias, N., Wiegand, B., 2008. Barrier function and water-holding and transport properties of infant stratum corneum are different from adult and continue to develop through the first year of life. Journal of Investigative Dermatology 128, 1728–1736. Available at: https://www.sciencedirect.com/science/article/pii/S0022202X15339439. Last accessed: June 2020.
- 2. Stamatas, G., Nikolovski, J., Luedtke, M., et al., 2010. Infant skin microstructure assessed in vivo differs from adult skin in organization and at the cellular level. Pediatric Dermatology 27, 125–131. Available at: https://www.ncbi.nlm.nih.gov/pubmed/19804498. Last accessed: June 2020.
- 3. Cooke, A., Bedwell, C., Campbell, M., et al., 2018. Skin care for healthy babies at term: A systematic review of the evidence. Midwifery 56 29-43. Available at: https://www.ncbi.nlm.nih.gov/pubmed/29055852. Last accessed: June 2020.
- 4. Oranges, T., Dini, V., Romanelli, M., 2015. Skin Physiology of the Neonate and Infant: Clinical Implications. Advances in Wound Care 4, 587–595. Available at: https://www.ncbi.nlm.nih.gov/pmc/articles/PMC4593874/. Last accessed: June 2020.
- 5. Nakagawa, N., Sakai, S., Matsumoto, M., et al., 2004. Relationship between NMF (Lactate and Potassium) content and the physical properties of the stratum corneum in healthy subjects. Journal of Investigative Dermatology 122, 755–763. Available at: https://www.ncbi.nlm.nih.gov/pubmed/15086563. Last accessed: June 2020.
- 6. Fernandes J.D., Machado, M.C.R., Oliveira, Z.N.P., 2011. Children and newborn skin care and prevention. Anais Brasileiros de Dermatologia., 86, 102–110. Available at: http://www.scielo.br/scielo.php?pid=S0365-05962011000100014&script=sci_arttext&tlng=en. Last accessed: June 2020.
- 7. Sznurkowska, K., Liberek, A., Cieloch, K.B., et al., 2015. Irritant Diaper Dermatitis Supplement Part 2: Evaluation of a New Cosmetic Topical Formulation in the Management of Irritant Diaper Dermatitis In Infants. Self Care, 6, 12–24. Available at: https://selfcarejournal.com/article/irritant-diaper-dermatitis-supplement-part-2-evaluation-of-a-new-cosmetic-topical-formulation-in-the-management-of-irritant-diaper-dermatitis-in-infants. Last Accessed: June 2020.
- 8. Buttaravoli, P., Leffler, SM., 2012. Allergic Dermatitis. In: Minor Emergencies (3rd edn). Philadelphia, PA: Elsevier. 2012: 639-644. Available at: https://doi.org/10.1016/B978-0-323-07909-9.00160-4. Last accessed: June 2020.
- 9. Von Woedtke, T., Schlüter, B., Pflegel P., et al., 1999. Aspects of the antimicrobial efficacy of grapefruit seed extract and its relation to preservative substances contained. Pharmazie., 54, 452–456. Available at: https://www.ncbi.nlm.nih.gov/pubmed/10399191. Last accessed: June 2020.
- 10. Giamperi, L., Fraternale, D., Bucchini, A., Ricci, D., 2004. Antioxidant activity of Citrus paradisi seeds glyceric extract. Fitoterapia, 75:, 221–224.
- 11. WaterWipes data on file.

For more information, email hcp@waterwipes.com or visit www.waterwipes.com